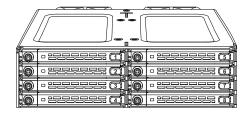
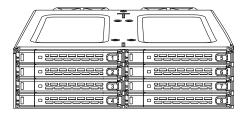
Full Metal 8 Bay 2.5" SAS / SATA HDD & SSD Backplane Cage











Scan the QR code for more product information

Copyright © ICY DOCK International. All Rights Reserved. 6502902 VER 3.0





C Email: Support@icydock.com
Email: Support@icydock.com
Email: Support@icydock.com
UNITY ONE Duisburg, Germany
UNITY ONE DUISBURG, GERMAN, GER



del paquete ● 包装について ● 包裝説明 ● 包装说明







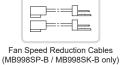




10 x M3*2.5 Screw for Device (2 x Screw for Spare Parts)







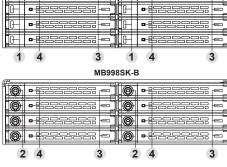


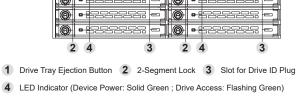


Device Information • Geräteinformationen • Informations dispositif

● Información del dispositivo ● 本体説明 ● 機體說明 ● 机体说明 MB998SP-B / MB998IP-B

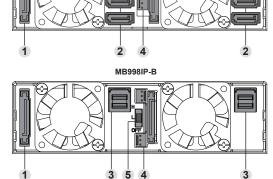






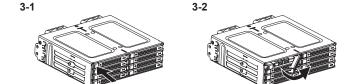
▼ Rear View

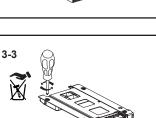




- 1 15 Pin SATA Power 2 7 Pin SATA Port 3 MiniSAS HD Connector 4 3 Pin Fan Connector 5 Fan Speed Controller
- Installation Guide Installationsanleitung Guide d'Installation Guía de instalación ● 製品の組み込み手順について ● 操作步驟 ● 操作步骤

1 Note: It is required to connect both 15 pin power connectors to the enclosure.



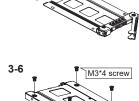


3-4

Please do not discard the removed screws, as it is for HDD/SSD mounting



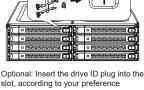
This device accommodates drives with up to 7mm height. Please follow the arrow direction when insert the HDD or



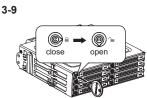
3

Flip to the bottom side of the tray along with the drive and use the included M3*4 screws to secure the drive onto the tray





Drive ID Plug



Please use the included keys to unlock / lock by changing the lock direction(MB998SK-B only)



ICY DOCK reserves the right to change product specifications, components or accessories without prior notice. For the warranty information, please visit www.icydock.com/warranty.php